
DESIGNS




Note: Some designs in this collection may have been created using unique special stitches and/or techniques. To preserve design integrity when rescaling or rotating designs in your software, always rescale or rotate designs using the handles directly on-screen



12956-01 Spiderweb Doily 1 FSL Size Inches: Size mm: Stitch Count:

Size Inches: Size mm: Stitch Count 6.00 X 5.99 in. 152.40 X 152.15 mm 39195 St.

1.Single Color Design......0020



12956-02 Spiderweb Doily 2 FSL

Size Inches: Size mm: Stitch Count: 6.00 X 6.00 in. 152.40 X 152.40 mm 38254 St.

DESIGNS




Note: Some designs in this collection may have been created using unique special stitches and/or techniques. To preserve design integrity when rescaling or rotating designs in your software, always rescale or rotate designs using the handles directly on-screen



12956-03 Spiderweb Doily 3 FSL Size Inches: Size mm: Stitch Count:

Size Inches: Size mm: Stitch Count 6.00 X 6.00 in. 152.40 X 152.40 mm 38253 St.

1.Single Color Design......0020



12956-04 Spiderweb Doily 4 FSL

Size Inches: Size mm: Stitch Count: 6.00 X 6.00 in. 152.40 X 152.40 mm 39262 St.








12956-05 Spiderweb Doily 5 FSL Size Inches: Size mm: Stitch Count:

6.00 X 6.00 in. 152.40 X 152.40 mm 40120 St.

1.Lace Web	0020
2.Lace Spider	0020



12956-06 Spiderweb Doily Connector

Size mm: Size Inches: Stitch Count:

3.80 X 3.80 in. 96.52 X 96.52 mm 11718 St.

DESIGNS



Note: Some designs in this collection may have been created using unique special stitches and/or techniques. To preserve design integrity when rescaling or rotating designs in your software, always rescale or rotate designs using the handles directly on-screen



12956-07 Spiderweb Doily Corner FS Size Inches: Size mm: Stitch Count:

2.91 X 2.82 in. 73.91 X 71.63 mm 12090 St.

1.Single Color Design......0020



12956-08 Spiderweb Doily Side FSL

Size Inches: Size mm: Stitch Count: 3.35 X 3.80 in. 85.09 X 96.52 mm 11950 St.





Note: Some designs in this collection may have been created using unique special stitches and/or techniques. To preserve design integrity when rescaling or rotating designs in your software, always rescale or rotate designs using the handles directly on-screen

